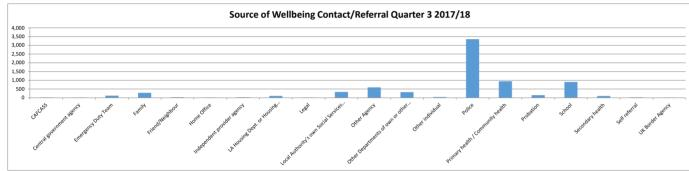
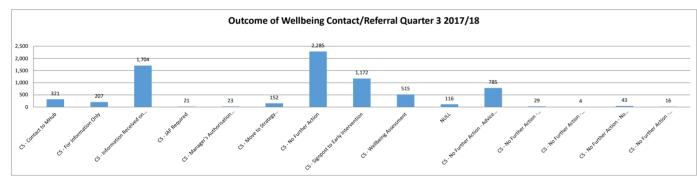
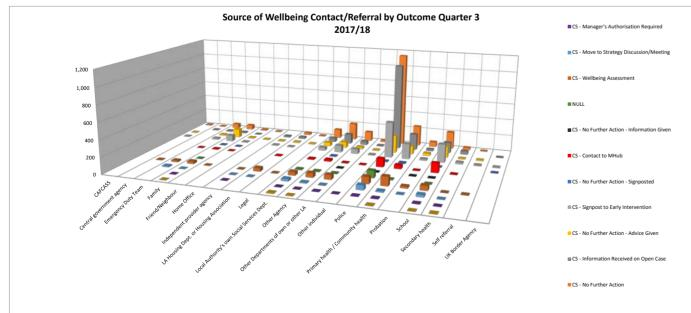
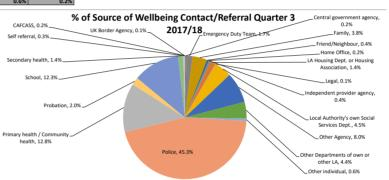
Summary of Wellbeing Contact/Referrals Quarter 3 2017/18

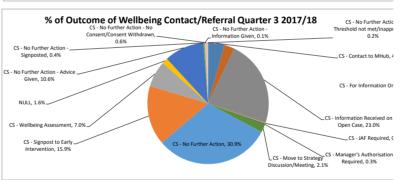
Key First - Second - Third highest total																	
	CS - Contact	CS - For Information	CS - Information Received on	CS - JAF		Discussion/Mee	CS - No Further		CS - Wellbeing		CS - No Further Action - Advice	CS - No Further Action -	CS - No Further Action - Information	sent	CS - No Further Action - Threshold not met/inappropri		
Source/Outcome	to MHub	Only	Open Case	Required	Required	ting	Action	Intervention	Assessment	NULL	Given	Signposted	Given	Withdrawn	ate	Grand Total	Total %
CAFCASS							9	4			3					16	
Central government agency			5	i			3		4							12	
Emergency Duty Team	1		9			13		15			12					122	
Family	7	3	8	1	1	1	55		29	2	101	. 2				284	
Friend/Neighbour	1		1				12	6	1		9	1				31	
Home Office							3				5	i		4		12	
Independent provider agency			15		1	1		5	1		5					28	
LA Housing Dept. or Housing Association	5	i	20)		1	23	3	42		10					104	
Legal							4		1		6	i .				11	
Local Authority's own Social Services Dept.	12	. 3	46	8	2	27					43	:				333	4.59
Other Agency	22	11	118	2	2	10	205	80	52	7	69	6		9	2	595	
Other Departments of own or other LA	5	4	43		2	3	111	56	55	5	26	i	1	. 9	2	322	4.49
Other individual	2	1	. 7		1		20	5			7	·				43	0.69
Police	102	163	1,050		5	54	1,146	432	81	85	213	7	1	. 8	3	3,350	45.39
Primary health / Community health	44	15	195	5	5	14	243	185	109	7	100	9		9	5	945	12.89
Probation	2	2	20			1	59	16	21		27		1		1	150	2.09
School	114	3	127	1	3	26	206	222	55	2	136	3	1	. 4	3	906	12.39
Secondary health	4	2	39	4	1	1	25	19	1		5	i				101	1.49
Self referral							2	8	3		8					21	0.39
UK Border Agency			1					5				1				7	7 0.19
Grand Total	321	. 207	1,704	21	23	152	2,285	1,172	515	116	785	29	4	43	16	7,393	3
Total %	4.3%	2.8%	23.0%	0.3%	0.3%	2.1%	30.9%	15.9%	7.0%	1.6%	10.6%	0.4%	0.1%	0.6%	0.2%		_











Summary of Wellbeing Assessments Quarter 3 2017/18

Key First - Second - Third highest total										
	Comprehensive Assessment Required	Needs can be	preventative	Needs can only be met through Care & Support Plan	Progressed to a strategy discussion CP concerns	Protection of child from abuse,	Information; advice or	There are no care and support needs to be met	Grand Total	Total %
CAFCASS		2						1	3	0.5%
Central government agency	1		3	1					5	0.9%
Emergency Duty Team	1	4				1		2	8	1.4%
Family	1	17	15	7	5			4	49	8.8%
Friend/Neighbour					1				1	0.2%
Home Office		1			2				3	0.5%
LA Housing Dept. or Housing Association		29	21	3	5		2	6	66	11.9%
Local Authority's own Social Services Dept.		10	4	13	3	1	2	17	50	9.0%
Other Agency	3	21	21	5	9	1	2	2	64	11.6%
Other Departments of own or other LA	2	16	20	5	1		2	8	54	9.7%
Police		32	17	5	7	1	1	6	69	12.5%
Primary health / Community health		50	24	10	5		2	22	113	20.4%
Probation		7		8	7				22	4.0%
School		3	22	6	7			7	45	8.1%
Self Referral		1	1	3					5	0.9%
Grand Total	8	191	148	66	52	4	11	74	554	
Total %	1.4%	34.5%	26.7%	11.9%	9.4%	0.7%	2.0%	13.4%		

